

NICRO PARTY CATAIOGUE







Company Profile

Fuzhou Nicrolandee Arts & Crafts Co., Ltd was founded in 2013 specialize in manufacturing and trading of paper and plastic series products for party,festival and home decorations. The company's sales department locates in Fuzhou,

Nicrolandee Arts & Crafts Co., Ltd owns three factories, Each factory have their owe technical worker for developing and researching new products. The products we exploited and designed are ahead of peers, our ability of innovation and exploitation are recognized and praised by customers at home and abroad.

In addition, we have obtained FCS,BSCI,CTT Test Report certificates and welcome OEM&ODM orders.The products we exploited and designed are ahead of peers, our ability of innovation and exploitation are recognized and praised by customers at home and abroad.The enterprisefath of Nicrois that Service First, Customer First, and we are committed to creating" Nicro" brand, towards to becoming the party decoration No.1.

Origami Lamp Shade



Matetrial: Paper Size: Customized size and Shape



Origami Lamp Shade



Matetrial: Paper Size: Customized size and Shape



Lamp Shade



Matetrial: Paper Size: Customized size and Shape













Origami Lamp Shade







Matetrial: Paper Size: Customized size and Shape







Origami Table Lamp



Matetrial: Paper Size: Customized size and Shape





NIC-179



NIC-174



NIC-175




NIC-176

NIC-177

Multi-shape Lamp Shade



NIC-141







Plastic DIY Lamp Shade











Pulp Lamp Shade





Pulp Lamp Shade





Rattan Lamp Shade





Animal Lamp Shade









Table Lamp



NIC-180







NIC-181







Snowflake Lamp



Matetrial: Paper Size: 20cm-55cm or Customization




NIC-147







NIC-188





NIC-184





NIC-145



NIC-146

Star Lamp Shade




Matetrial: 250g paper Size: 20cm-75cm or Customization



Detail drawing



EASY TO ASSEMBLE













Star Lamp Shade







① Tighten the bottom nut ② Fix the top bracket and tighten the plastic nut



³Buckle the paper-star lampshade













THANK YOU

OUR BEST CHOICE

Professional actory Focus on party supplies for 18 years 4